SMC Information

SMC Corporation
1-16-4 Shinbashi, Minato-ku,
Tokyo 105-8659, JAPAN
URL http://www.smcworld.com
©2002 SMC Corporation
All Rights Reserved

01-E491 Issued: April, 2002 D-DAD P-80 (YG)

Multi-Connector with One-Touch Fittings Series DMK

Multi-connector with One-touch fittings provide quick and easy installation and removal of multiple tubing (nylon, soft nylon, and polyurethane) when connecting to a panel of a device.

A unique positioning mechanism allows accurate installation and removal of tubing with ease even in a hard-to-see locations, while preventing piping errors when reconnecting.



Built-in One-touch fittings

Applicable to nylon, soft nylon, and polyurethane tubes.

Saves installation time

Unlike the use of multiple bulkhead unions for panel, Series DMK with built-in One-touch fittings significantly reduces the piping time.

Secure tube connection

Tubes are easily and securely connected to the multi-connector with built-in One-touch fittings.

Number of connecting tubes:

Two types of multi-connectors are available: 6 tubes and 12 tubes.

Socket case Irregular shape permits engagement in a proper position. U ring Tight seal Clamp ring Connects the plug case with the socket. Plate

Model

Number of connecting tubes	Model			Cover part no.
	Multi-connector	Plug side only	Socket side only	(Optional)
6	DMK6-23	DMK6P-23	DMK6S-23	DMK-C-6
	DMK6-04	DMK6P-04	DMK6S-04	
12	DMK12-23	DMK12P-23	DMK12S-23	DMI(0.40
	DMK12-04	DMK12P-04	DMK12S-04	DMK-C-12

Specifications

Applicable tube materials	Nylon, Soft nylon, Polyurethane	
Applicable tube outside diameter (mm)	3.2, 4	
Fluid	Air	
Maximum operating pressure	1.0MPa	
Ambient and fluid temperature	-5 to 60°C (with no condensation)	

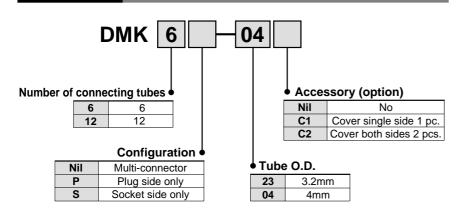
Main Parts Material

	DMK6	DMK12	
Socket case			
Plug case	ADC12, White half-polished finish		
Clamp ring			
Plate	SPCC, Chromated		
Holder	SPCC, Zinc chromated	A5052, Hard anodized	
Socket	C3604BD Electroless nickel plated,		
Plug	POM, Stainless steel SUS304		
U ring	NBR		
Cover	Silicon rubber		
Round head phillips screw	SWRM, Ni	SWRM, Nickel plated	
Round head phillips screw with flat washer	SWRM, Zinc chromated		
Spacer	SPC, Zinc chromated		



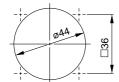
Series DMK

How to Order

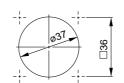


Dimensions

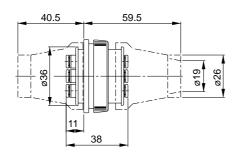
DMK6

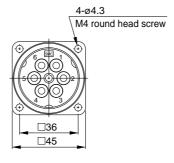


Panel mounting hole (Socket side with cover)

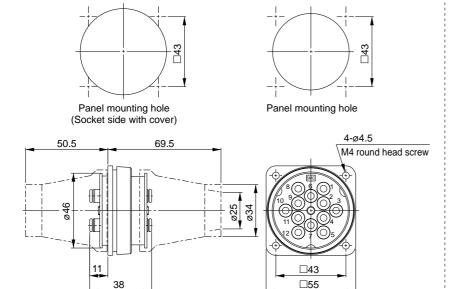


Panel mounting hole





DMK12



A Precautions

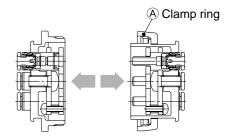
Be sure to read before handling.
I Please consult SMC when the required specification is out of range.

How to Use

⚠ Caution

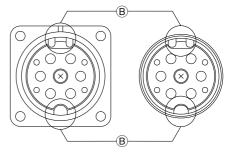
Disassembly

(1) Loosen clamp ring (A) and disassemble the connector into the plug case and socket case.



Connection

- (1) Turn the cases while pressing them against each other until the plug case slides into the socket case at a proper position.
- (2) Align at mark (B) of the plug and socket cases and turn them against each other to connect the two cases.
- (3) Screw in the clamp ring to complete the connection.



Installation of cover

- (1) The cover can be installed on both the plug case or socket case.
- (2) Stretch the cover to install on the cover installation latch.

